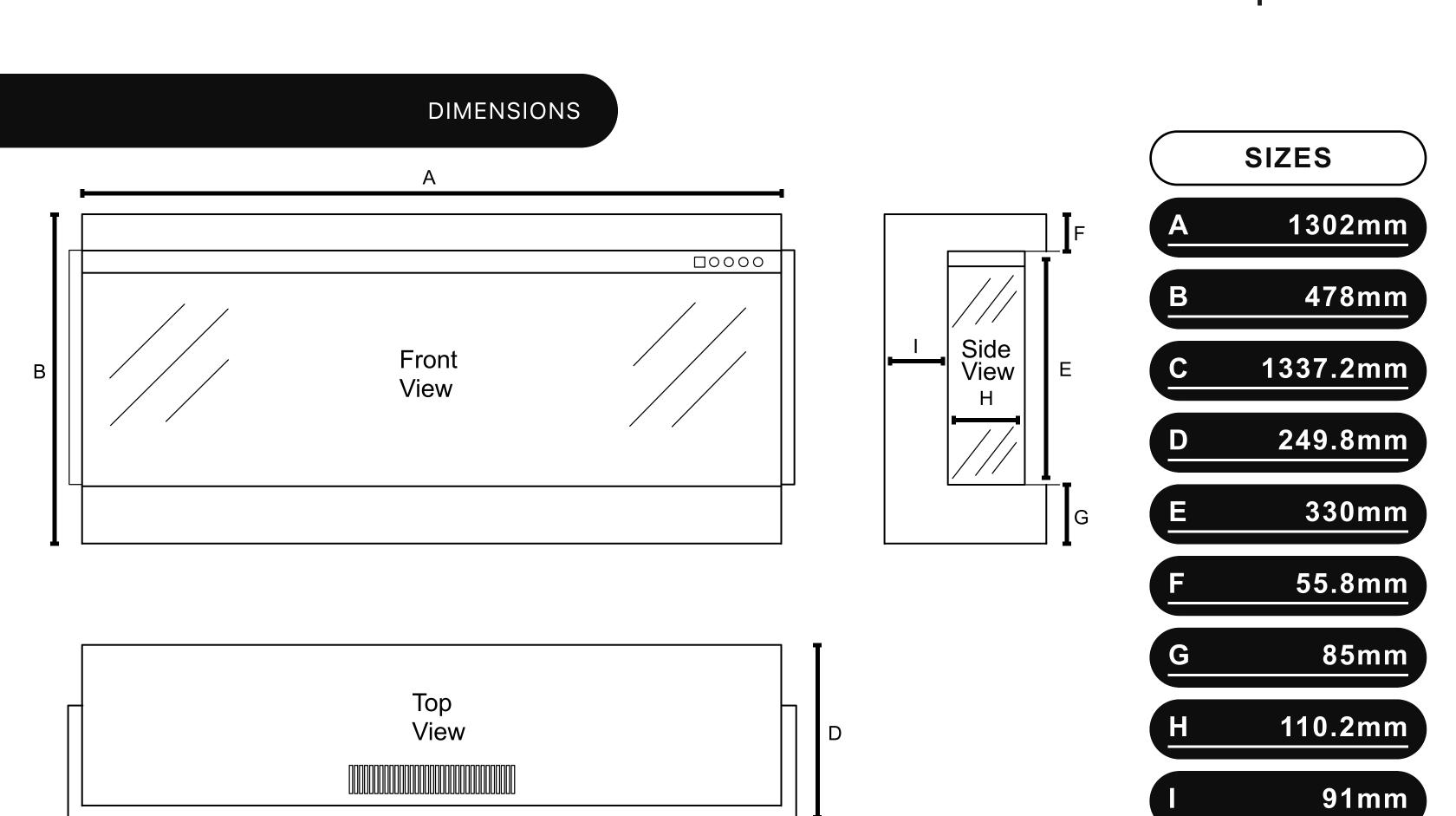
BESPOKE S 1300

INFORMATION SHEET

Bespoke Fireplaces



ALSO AVAILABLE IN 3 OTHER SIZES



PANORAMIC S 700





PANORAMIC S 2000

FEATURES

SMART CONTROL



Step into the future, where convenience meets innovation. Take command effortlessly through the dedicated app,





using the LCD remote control or the discreetly designed touch screen.

MULTI-FUEL PACKAGE



White Pebbles Ice Glass Charred Glass

♦ INCLUDES

- Smouldering Ember LED's Choice of logs - HD Logs or Upgrade to

- our British Woodland

10 year warranty exclusively offered by Bespoke Fireplaces Ltd for all of our electric fires.

₽ 10 YEAR WARRANTY

Our dedicated service department, staffed by highly trained service administrators and engineers are always happy to help.

Experience peace of mind with our premium



base.

BRITISH WOODLAND LOGS

The perfect finishing touch in the worlds most realistic electric fire, created with materials from nature itself. Starting with a trio to the


fundamental fuel beds to recreate the essence of the forest floor; organic husk, green moss land and charred chippings create the



₽ LUXE


choose the **Luxe**.

If you prefer a clean cut, engineered look,





front provides a full panoramic view.



/ ONE SIDED

your room.

Recessing the fire enhances the frontal perspective, covering both sides and imparting a sense of expanded space into