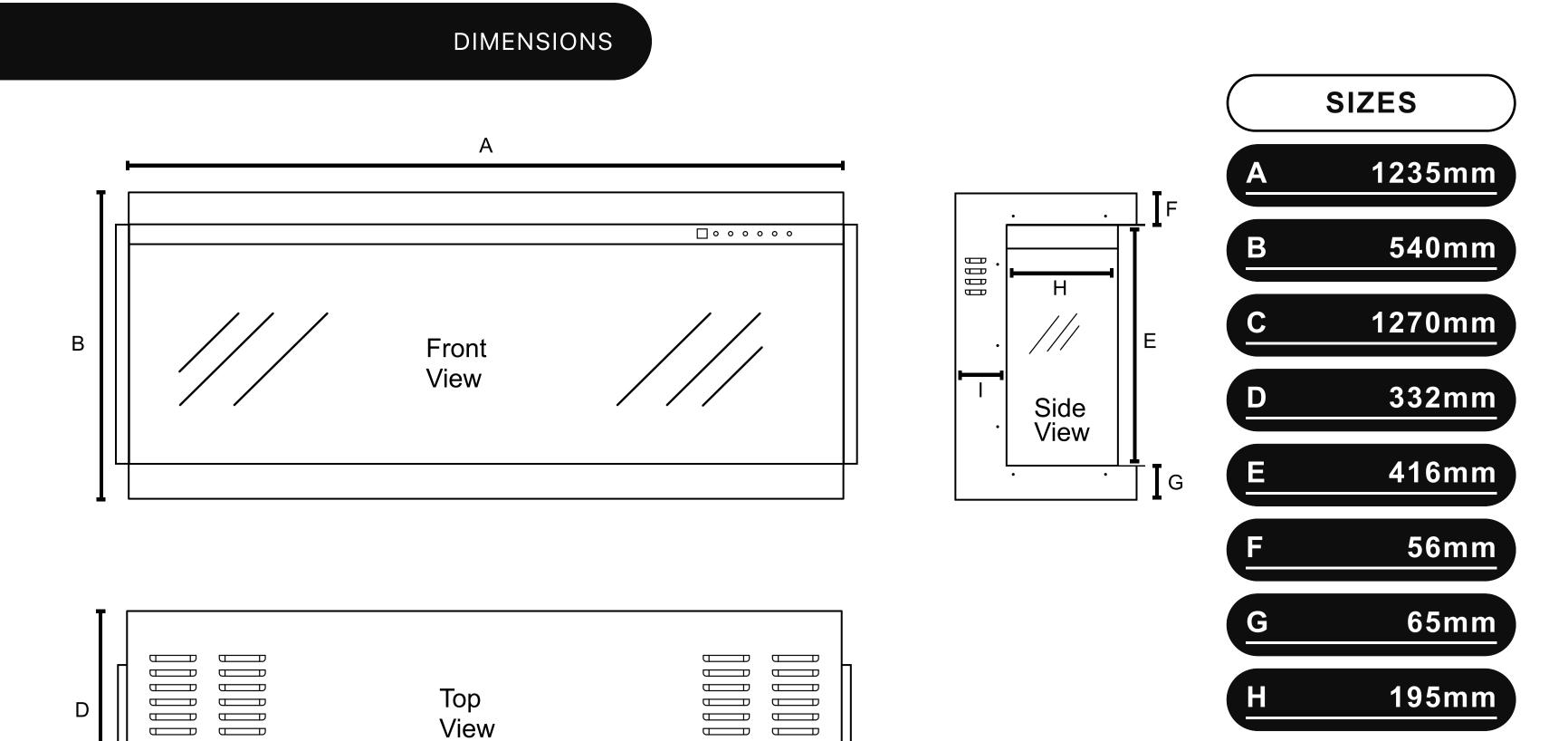
## **BESPOKE PANORAMIC 3DP 1250**

**INFORMATION SHEET** 

# Bespoke Fireplaces



## **ALSO AVAILABLE IN 3 OTHER SIZES**



PANORAMIC 3DP 700



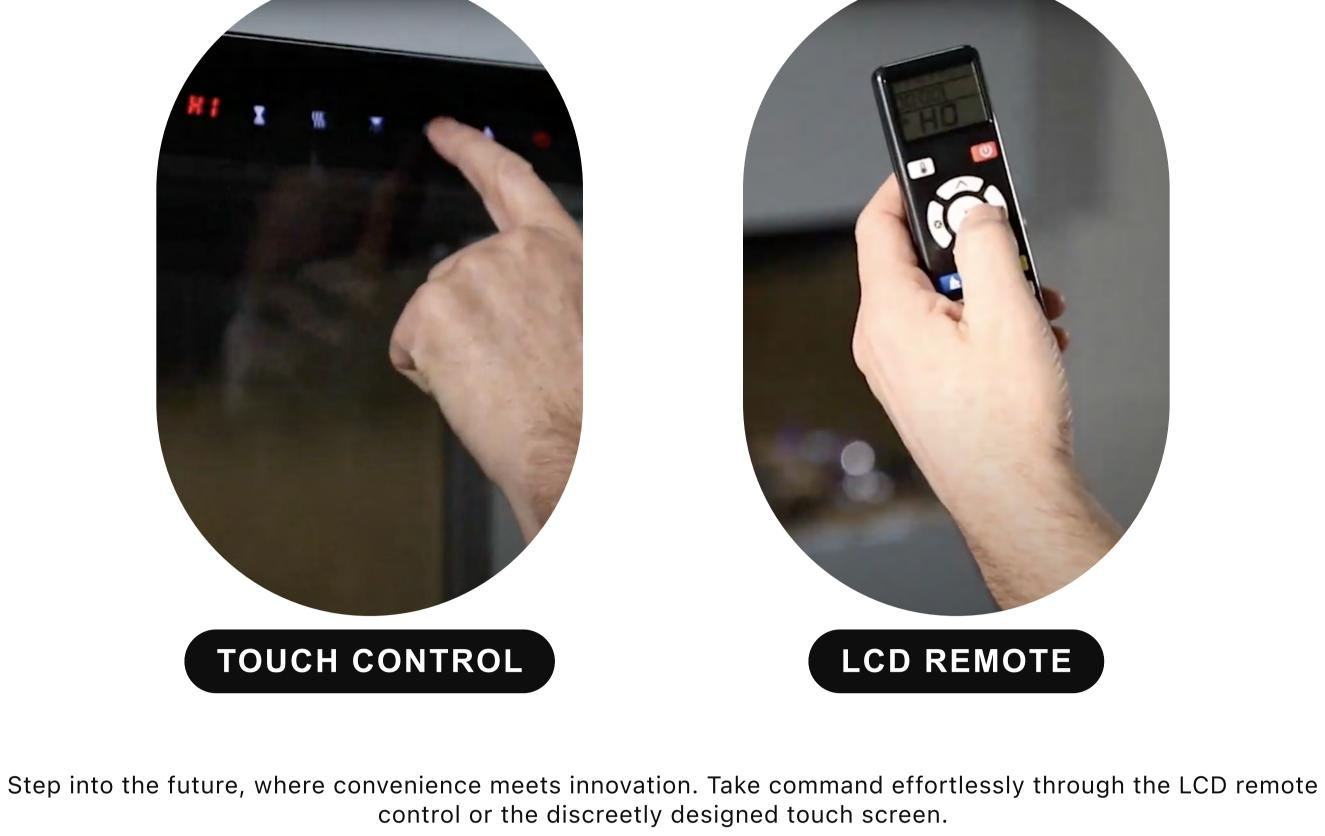


90mm

## **FEATURES**

**EASY CONTROL** 





**MULTI-FUEL PACKAGE** 



## Ice Glass Charred Glass Smouldering Ember LED's

White Pebbles

- our British Woodland

Choice of logs - HD Logs or Upgrade to

## Experience peace of mind with our premium 5 year warranty exclusively offered by

electric fires.

**♣** 5 YEAR WARRANTY

Our dedicated service department, staffed by highly trained service administrators and engineers are always happy to help.

Bespoke Fireplaces Ltd for all of our 3DP



## base.

**BRITISH WOODLAND LOGS** 

The perfect finishing touch in the worlds most realistic electric fire, created with materials from nature itself. Starting with a trio to the


fundamental fuel beds to recreate the essence of the forest floor; organic husk, green moss land and charred chippings create the



□ LUXE

choose the **Luxe**.

If you prefer a clean cut, engineered look,




**INSTALL OPTIONS** 

For a more rustic campfire feel, the **Oak** logs

are the perfect choice.







KINFOLK

KINFOLK

/ ONE SIDED Recessing the fire enhances the frontal

perspective, covering both sides and imparting a sense of expanded space into

your room.